

ITEM NO.	SEE NOTES	PART NUMBER	DESCRIPTION	QTY.
1	1401113	205-00046	SNAP-LOC GROMMET	4
2	3	205-00113	PIGTAIL W/ PLUGS	2
3	3	205-00126	SNAP-LOC LIGHT	4
4		205-00142	AMBER REFLECTOR TAPE	2
5	3	205-00161	TAIL LIGHT LH (LED)	1
6	3	205-00162	TAIL LIGHT RH (LED)	1
7	3	205-00168	WIRE HARNESS	1
8	3	205-00176	I.D. BAR LIGHT SUBM.	1
9	3	205-00210	PIGTAIL	2
10		206-00085	FENDER (LH)	1
11		206-00086	FENDER (RH)	1
12		207-00020	PIN & LANYARD	1
13		210-00024	.438" X 4.25" FLARED U-BOLT	4
14		210-00029	.50"-13 X 3.063" X 4.50" U-BOLT	2
15		210-00057	#10 X .625" HX WSHR HD SCREW	2
16		210-00060	.50"-13 X 5.00" HX HD BOLT	1
17		210-00061	.50"-13 CENTERLOCK HEX NUT	21
18		210-00085	.25"-20 CENTER LOCK NUT	2
19		210-00123	.25"-20 X 3.50" TAP BOLT	2
20		210-00136	.25" FLAT WASHER	4
21		210-00137	.50"-20 X .813" LUG NUT	10
22		210-00157	.563"-12 NYLOCK HEX NUT	4
23		210-00211	.563"-12 X 3.25" HX HD BOLT	4
24		210-00240	.50" SAE FLAT WASHER ZINC	7
25		210-00284	.50"-13 X 2.063" X 4.50" U-BOLT	8
26		210-00330	.438"-14 CENTERLOCK HEX NUT	8
27		210-00340	.250"-20 NYLOCK HEX NUT	8
28		210-00384	SCREW 6 LOBE TRUSS HD 1/4"-20 X 1-1/2"	8
29		216-00019	KEEL PROTECTOR	1
30		216-00034	KEEL PROTECTOR	2
31		229-00006	LICENSE PLATE BRACKET	1
32		229-00095	BUSHING	2
33	3	229-00245	.375" LOOM	1
34		229-00287	HAND BOLT	1
35		229-00289	HAND NUT	1
36		234-00023	PINCH POINT LOGO	1
37		234-00032	TRAILERING CHECKLIST	4
38		234-00058	LOGO	
39 40		234-00060 300-01130	LOGO SPRING HANGER WELDMENT	2
41		300-01130	FRAME WELDIVIENT	1
42	4	310-01825	TONGUE SUB-ASSY	1
42	4	310-01825	WINCH ASSY	1
44	4	310-01903	ROLLER ASSY	2
45	4	310-02161	AXI F ASSEMBLY W/ SPRINGS	1
46	4	310-02198	ROLLER ASSY	2
47	2	TIRE	SFF OPTIONS	2
4/		IIIKE	JEE OPTIONS	

NOTES:

- 1.) DRAWING MAY BE SHOWN WITH OPTIONS THAT MAY NOT BE ON ALL TRAILER MODELS.
- 2.) SEE OPTIONS ON PAGE THREE.
- 3.) SEE ADDITIONAL INSTRUCTIONS ON PAGE FOUR.
- 4.) SEE ADDITIONAL INSTRUCTIONS ON PAGE SEVEN.

G	15543	KMH	07-09-12	310-01903 REPLACED 310-02255
F	15342	MJH	02-21-12	(8)210-00384 AND (8)210-00340 REPLACED (16)210-00268; UPDATE DIMENSIONS ON PAGE 5 AND 6.
DWG. REV.	ECR/NDR NUMBER	REVISED BY	DATE	DESCRIPTION

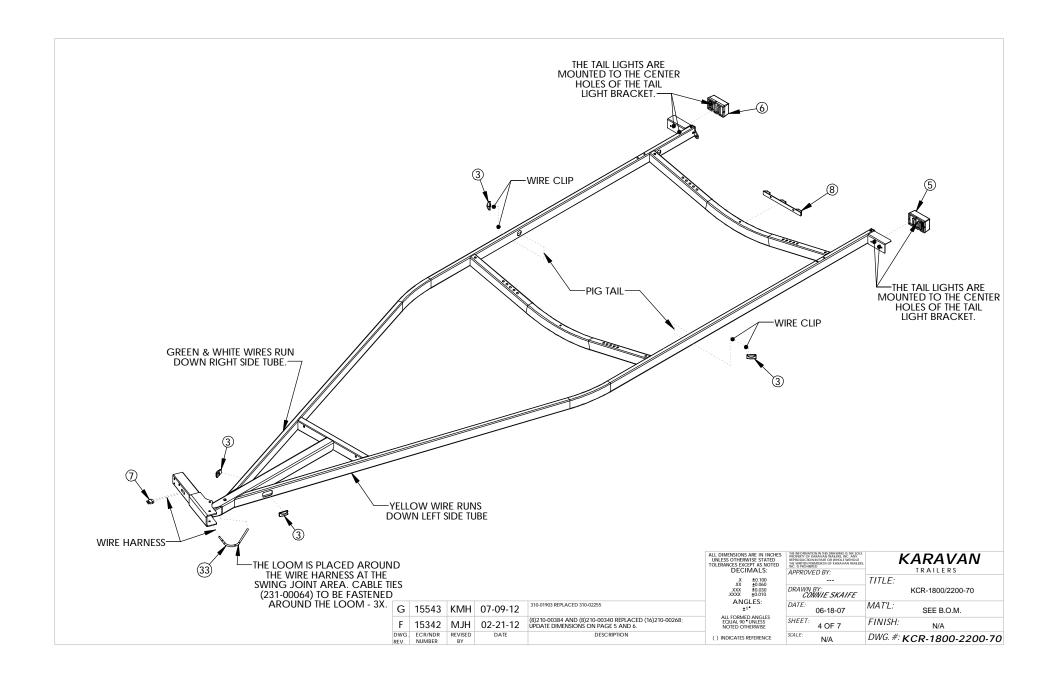
ALL DIMENSIONS ARE IN INCHES UNLESS OTHERWISE STATED TOLERANCES EXCEPT AS NOTED DECIMALS:	THE INFORMATION IN THIS DRAWING IS THE SOLE PROOPERTY OF KARAVANI TRALERS, INC. ANY REPRODUCTION IN PART OR WHOLE WITHOUT THE WINTEN PERMISSION OF KARAVAN TRALERS, INC. IS PROHIBITED. APPROVED BY:	KARAVAN TRAILERS	
.X ±0.100 .XX ±0.060		TITLE:	
XXX ±0.030 XXXX ±0.010	DRAWN BY: CONNIE SKAIFE	KCR-1800/2200-70	
ANGLES:	DATE: 06-18-07	MAT'L: SEE B.O.M.	
ALL FORMED ANGLES EQUAL 90 * UNLESS NOTED OTHERWISE	SHEET: 2 OF 7	FINISH: N/A	
() INDICATES REFERENCE	SCALE: N/A	DWG. #: KCR-1800-2200-70	

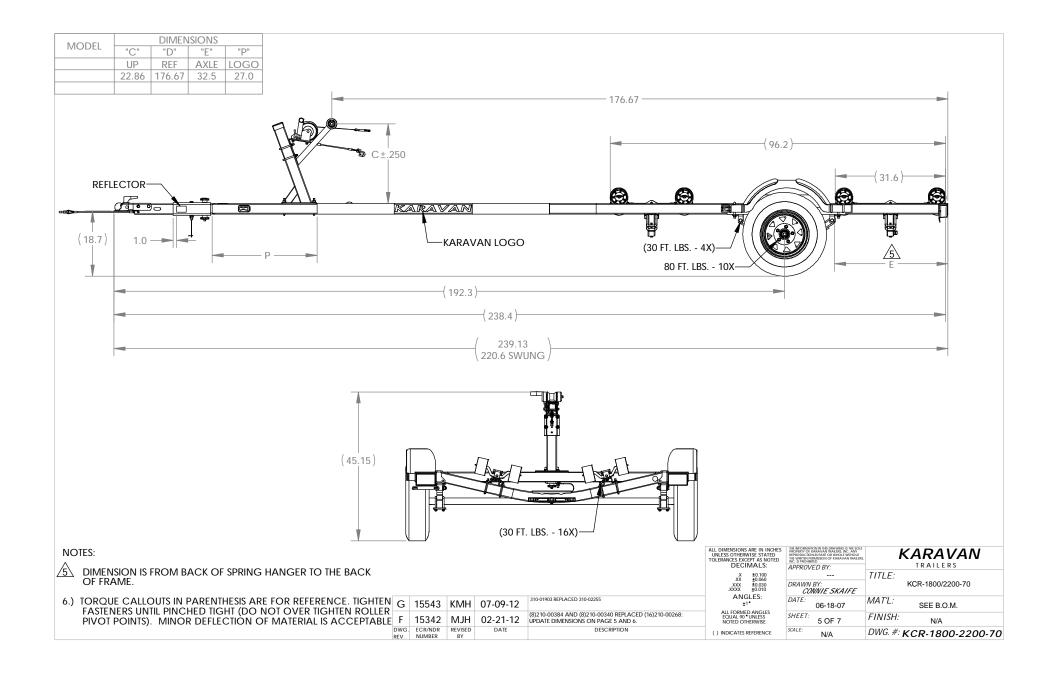
OPTIONS					
KCR-1800-70 ST175/80D13B	PARTS	KCR-2200-70 ST175/80D13C	KCR-2200-70 ST175/80R13C		
220-00062	TIRES	220-00025	220-00035		

310-01903 REPLACED 310-02255 G 15543 KMH 07-09-12 F 15342 MJH 02-21-12 (8)210-00384 AND (8)210-00340 REPLACED (16)210-00268; UPDATE DIMENSIONS ON PAGE 5 AND 6. DWG. ECR/NDR REVISED REV. NUMBER BY DESCRIPTION DATE

.X ±0.100 .XX ±0.060 .XXX ±0.030 .XXXX ±0.010 ANGLES: ±1* ALL FORMED ANGLES EQUAL 90 * UNLESS NOTED OTHERWISE () INDICATES REFERENCE

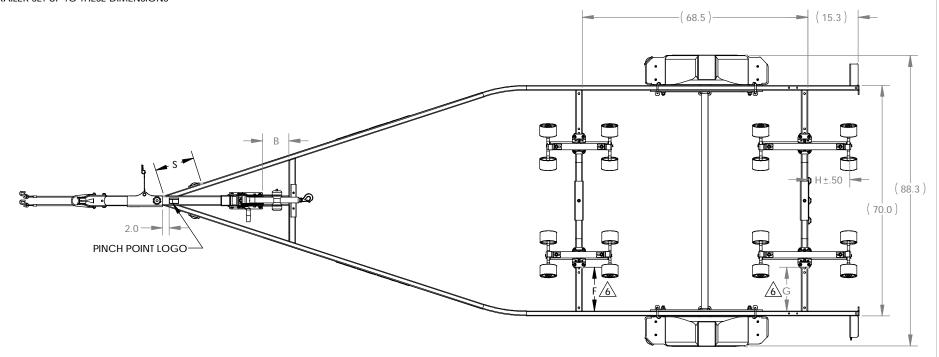
KARAVAN TRAILERS TITLE: DRAWN BY: CONNIE SKAIFE DATE: 06-18-07 KCR-1800/2200-70 MAT'L: 06-18-07 SEE B.O.M. FINISH: SHEET: 3 OF 7 N/A DWG. #: KCR-1800-2200-70 SCALE: N/A





MODEL#	DIMENSIONS					
IVIODEL #	"B"	"F"	"G"	"H"	"S"	
*	8.0	13.0	13.0	12.5	12.0	

*TRAILER SET UP TO THESE DIMENSIONS



NOTES:

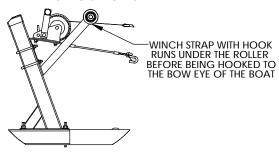
1.) DRAWING MAY BE SHOWN WITH OPTIONS THAT MAY NOT BE ON ALL TRAILER MODELS.

ROLLER LOCATION IS THE DISTANCE FROM THE INSIDE OF THE SIDE TUBE TO THE OUTSIDE EDGE OF THE ROLLER BRACKET.

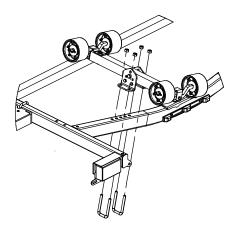
G	15543	KMH	07-09-12	310-01903 REPLACED 310-02255
F	15342	MJH	02-21-12	(8)210-00384 AND (8)210-00340 REPLACED (16)210-00268; UPDATE DIMENSIONS ON PAGE 5 AND 6.
DWG.	ECR/NDR NUMBER	REVISED	DATE	DESCRIPTION

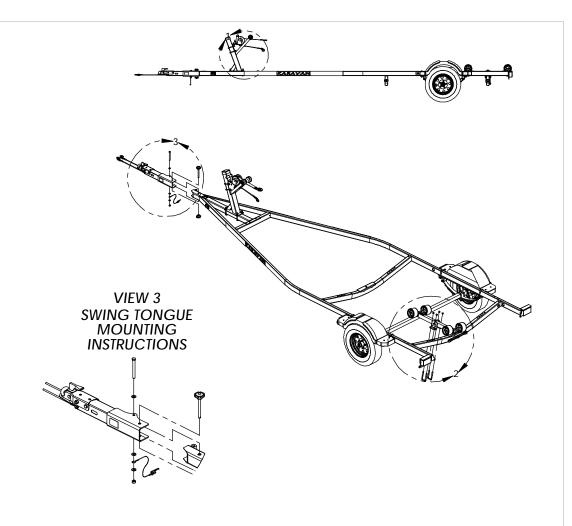
	ALL DIMENSIONS ARE IN INCHES UNLESS OTHERWISE STATED TOLERANCES EXCEPT AS NOTED DECIMALS:	THE INFORMATION IN THIS DRAWING IS THE SOLE PROPERTY OF KARAVAN TRALERS, INC. ANY REPRODUCTION IN PART OR WHOLE WITHOUT THE WRITTEN PREMISSION OF KARAVAN TRALERS, INC. IS PROVIETED. APPROVED BY:	KARAVAN TRAILERS	
	.X ±0.100 .XX ±0.060		TITLE: KCR-1800/2200-70	
	.XXX ±0.030 .XXXX ±0.010	DRAWN BY: CONNIE SKAIFE		
1	ANGLES:	DATE: 06-18-07	MAT'L: SEE B.O.M.	
	ALL FORMED ANGLES EQUAL 90 * UNLESS NOTED OTHERWISE	SHEET: 6 OF 7	FINISH: N/A	
	() INDICATES REFERENCE	SCALE: N/A	DWG. #: KCR-1800-2200-70	





VIEW 2 ROLLER MOUNTING INSTRUCTIONS





G	15543	KMH	07-09-12	310-01903 REPLACED 310-02255
F	15342	MJH	02-21-12	(8)210-00384 AND (8)210-00340 REPLACED (16)210-00268; UPDATE DIMENSIONS ON PAGE 5 AND 6.
DWG.	ECR/NDR NUMBER	REVISED BY	DATE	DESCRIPTION

ALL DIMENSIONS ARE IN INCHES UNLESS OTHERWISE STATED TOLERANCES EXCEPT AS NOTED DECIMALS:	THE INFORMATION IN THIS DRAWING IS THE SOLE PROPERTY OF EXRAVAN TRALESS, INC. ANY REPRODUCTION IN PART OR WHOLE WITHOUT THE WRITEN PERMISSION OF KARAVAN TRALERS, INC. IS PROHIBITED APPROVED BY:	KARAVAN	
.X ±0.100 .XX ±0.060	APPROVED BY:	TITLE:	
.XXX ±0.030 .XXXX ±0.010	DRAWN BY: CONNIE SKAIFE	KCR-1800/2200-70	
ANGLES:	DATE: 06-18-07	MAT'L: SEE B.O.M.	
ALL FORMED ANGLES EQUAL 90 * UNLESS NOTED OTHERWISE	SHEET: 7 OF 7	FINISH: N/A	
() INDICATES REFERENCE	SCALE: N/A	DWG. #: KCR-1800-2200-70	