

ITEM NO.	SEE NOTES	PART NUMBER	DESCRIPTION	QTY.
1		100-00071	BACKING PLATE	4
2		100-02229	ADJ. BUNK BRACKET	2
3		200-00036	TORSION AXLE - 1479#	1
4		200-00036-SP1	BACKING PLATE	2
5		205-00155	TAIL LIGHT LH	1
6		205-00156	TAIL LIGHT RH	1
7		205-00167	WIRE HARNESS	1
8		206-00039	FENDER	2
9		210-00025	.375" FLAT WASHER	28
10		210-00040	.50"-13 X 4.50" HX HD BOLT	1
11		210-00054	.375"-16 X 3.125" X 2.37" U-BOLT	4
12		210-00057	#10 X .625" HX WSHR HD SCREW	2
13		210-00061	.50"-13 CENTERLOCK HEX NUT	4
14		210-00072	.50"-13 X 1.25" HX HD BOLT	3
15		210-00074	.375"-16 X 3.125" X 4.125" U-BOLT	2
16		210-00076	.375"-16 CENTERLOCK HEX NUT	28
17		210-00132	.375"-16 X .875" CARRIAGE BOLT	8
18		210-00137	.50"-20 X .813" LUG NUT	10
19		210-00240	.50" SAE FLAT WASHER ZINC	4
20		210-00248	.375"-16 X 1.563" X 4.00" U-BOLT	4
21		216-00033	KEEL PROTECTOR	1
22		229-00006	LICENSE PLATE BRACKET	1
23		300-02115	FRAME WELDMENT	1
24		310-01642	WINCH ASSY	1
25		310-01824	BUNK ASSY	2
26		LOGO	SEE OPTIONS	2
27		TIRES	SEE OPTIONS	2
28		TONGUE ASSY	SEE OPTIONS	1

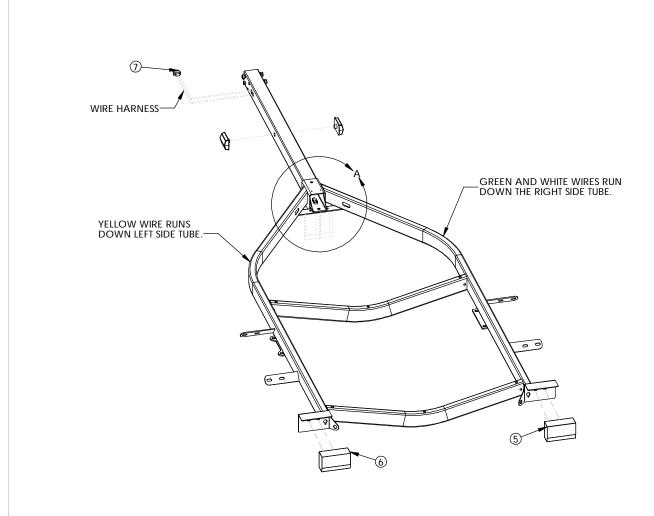
- NOTE:
 1.) DRAWING MAY BE SHOWN WITH OPTIONS THAT MAY NOT BE ON ALL TRAILER MODELS.
- 2.) SEE ADD-ON ITEMS AND OPTIONS ON PAGE THREE.
- 3.) SEE ADDITIONAL INSTRUCTIONS ON PAGE FOUR.
- 4.) SEE ADDITIONAL INSTRUCTIONS ON PAGE SEVEN.

С	15323	LJW	05-19-11	ADDED 200-00036-SP1 (2X)
В	15036	KMH	05-12-11	210-00061 REPLACED 210-00047; 210-00076 REPLACED 210-00048
DWG. REV.	ECR/NDR NUMBER	REVISED BY	DATE	DESCRIPTION

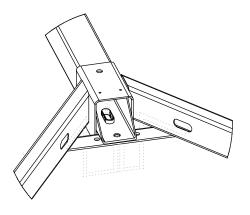
ALL DIMENSIONS ARE IN INCHES UNLESS OTHERWISE STATED TOLERANCES EXCEPT AS NOTED	THE INFORMATION IN THIS DRAWING IS THE SOLE PROPERTY OF KARAVAN TRALERS, INC. ANY REPRODUCTION IN PART OR WHOLE WITHOUT THE WRITTEN PERMISSION OF KARAVAN TRAILERS, INC. IS PROHIBITED	KARAVAN
DECIMALS:	APPROVED BY:	TRAILERS
.X ±0.100 .XX ±0.060		TITLE: WCE-1250-46
.XXX ±0.030 .XXXX ±0.010	DRAWN BY: C.HALFMANN	W/TORSION AXLE
ANGLES:	DATE: 09-16-08	MAT'L: SEE B.O.M.
ALL FORMED ANGLES EQUAL 90 * UNLESS NOTED OTHERWISE	SHEET: 2 OF 7	FINISH: N/A
() INDICATES REFERENCE	SCALE: N/A	DWG. #: WCE-1250-46

	OPTIONS					
WCE-1250-46 4.80 X 12B	WCE-1250-46 W/72" TNG 4.80 X 12B	WCE-1250-46 W/72" TNG 4.80 X 12C	PARTS	WCE-1250-46 W/TNG STAND 4.80 X 12B	TW-WCE-1250-46 W/TNG STAND 4.80 X 12B	
234-00060	234-00060	234-00060	LOGO	234-00060		
220-00018	220-00018	220-00019	TIRES	220-00018	220-00018	
310-01803	310-01938	310-01938	TONGUE ASSY	220-02202	310-02202	

					ALL DIMENSIONS ARE IN INCHES UNLESS OTHERWISE STATED TOLERANCES EXCEPT AS NOTED DECIMALS:	THE INFORMATION IN THIS DRAWING IS THE SOLE PROPERTY OF KARAVAN TRALERS, INC. ANY REPRODUCTION IN PARE FOR WHOLE WITHOUT THE WRITTEN FERMISSION OF KARAVAN TRALERS, INC. IS PROPHETED APPROVED BY:	KARAVAN TRAILERS
					.X ±0.100 .XX ±0.060 .XXX ±0.030 .XXXX ±0.010	DRAWN BY: C.HALFMANN	TITLE: WCE-1250-46 W/TORSION AXLE
С	15323	LJW	05-19-11	ADDED 200-00036-SP1 (2X)	ANGLES:	DATE: 09-16-08	MAT'L: SEE B.O.M.
В	15036	KMH	05-12-11	210-00061 REPLACED 210-00047; 210-00076 REPLACED 210-00048	ALL FORMED ANGLES EQUAL 90 * UNLESS NOTED OTHERWISE	SHEET: 3 OF 7	FINISH: N/A
DWG. REV.	ECR/NDR NUMBER	REVISED BY	DATE	DESCRIPTION	() INDICATES REFERENCE	SCALE: N/A	DWG. #: WCE-1250-46







 C 15323 LJW 05-19-11 ADDED 200-00036-SP1 (2X)

B 15036 KMH 05-12-11 210-00061 REPLACED 210-00047; 210-00076 REPLACED 210-00048

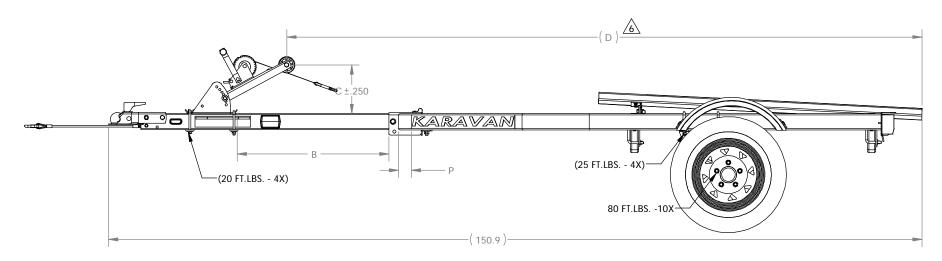
DWG, ECR/NDR REVISED DATE DESCRIPTION

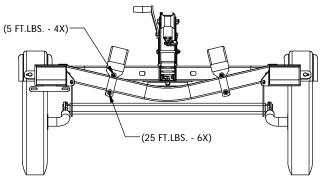
REV. NUMBER BY

UNLESS OTHERWISE STATED TOLERANCES EXCEPT AS NOTED DECIMALS:
.X ±0.100 .XX ±0.060 .XXX ±0.030 .XXXX ±0.010
ANGLES:
ALL FORMED ANGLES EQUAL 90 * UNLESS NOTED OTHERWISE
() INDICATES REFERENCE

S	THE INFORMATION IN THIS DRAWING IS THE SOLE PROPERTY OF KARAVAN TRALERS, INC. ANY REPRODUCTION IN PART OR WHOLE WITHOUT THE WIRITEN PERMISSION OF KARAVAN TRAILERS, INC. IS PROHIBITED.	KARAVAN
	APPROVED BY:	TRAILERS
		TITLE: WCE-1250-46
	DRAWN BY: C.HALFMANN	W/TORSION AXLE
	DATE: 09-16-08	MAT'L: SEE B.O.M.
	SHEET: 4 OF 7	FINISH: N/A
	SCALE: N/A	DWG. #: WCE-1250-46

	DIMENSIONS				
MODEL #	"B"	"C"	"D"	"P"	
	POST	UP	REF	LOGO	
*	28.0	9.0	117.8	10.5	





NOTES:

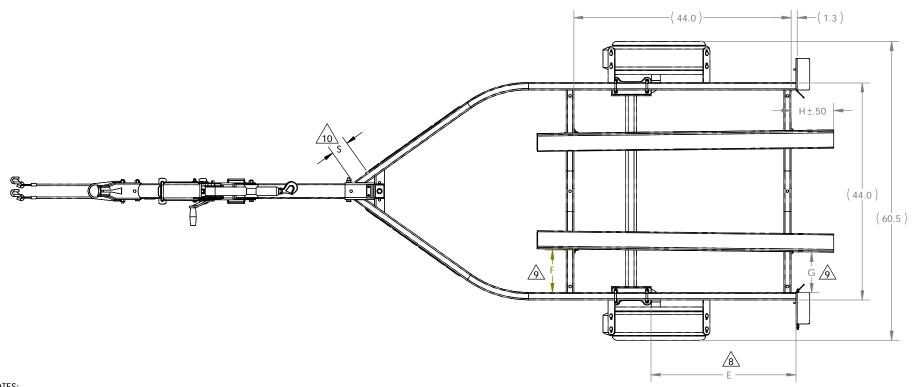
DIMENSION TOLERANCE IS ±2.00" DUE TO VARIANCE IN BOW EYE ROLLER HEIGHT.

7.) TORQUE CALLOUTS IN PARENTHESIS ARE FOR REFERENCE. TIGHTEN FASTENERS UNTIL PINCHED TIGHT (DO NOT OVER TIGHTEN BUNK PIVOT POINTS). MINOR DEFLECTION OF MATERIAL IS ACCEPTABLE.

	С	15323	LJW	05-19-11	ADDED 200-00036-SP1 (2X)
v	В	15036	KMH	05-12-11	210-00061 REPLACED 210-00047; 210-00076 REPLACED 210-00048
	DWG. REV.	ECR/NDR NUMBER	REVISED BY	DATE	DESCRIPTION

ALL DIMENSIONS ARE IN INCHES UNLESS OTHERWISE STATED TOLERANCES EXCEPT AS NOTED DECIMALS:	THE INFORMATION IN THIS DRAWING IS THE SOLE PROPERTY OF KARAVAN TRALERS, INC. ANY REPRODUCTION IN PART OR WHOLE WITHOUT THE WINTEN PERMISSION OF KARAVAN TRALERS, INC. IS PROHIBITED. APPROVED BY:	KARAVAN TRAILERS
.X ±0.100 .XX ±0.060 .XXX ±0.030 .XXXX ±0.010	DRAWN BY: C.HALFMANN	TITLE: WCE-1250-46 W/TORSION AXLE
ANGLES:	DATE: 09-16-08	MAT'L: SEE B.O.M.
ALL FORMED ANGLES EQUAL 90 * UNLESS NOTED OTHERWISE	SHEET: 5 OF 7	FINISH: N/A
() INDICATES REFERENCE	SCALE: N/A	DWG. #: WCE-1250-46

	DIMENSIONS					
MODEL #	"E"	"F"	"G"	"H"	"S"	
	AXLE	FRONT	REAR	BACK	STAMP	
*	29.38	8.5	8.0	8.6	3.5	



NOTES:

DIMENSION IS FROM THE BACK EDGE OF THE AXLE BRACKET TO THE BACK OF THE SIDE TUBE.



BUNK LOCATION IS THE DISTANCE FROM THE INSIDE OF THE SIDE TUBE TO THE OUTSIDE EDGE OF THE BUNK MOUNTING BRACKET.



DIMENSION INDICATES THE SET LOCATION OF THE RIGHT EDGE OF THE PIN STAMPER.

С	15323	LJW	05-19-11	ADDED 200-00036-SP1 (2X)
В	15036	KMH	05-12-11	210-00061 REPLACED 210-00047; 210-00076 REPLACED 210-00048
DWG. REV.	ECR/NDR NUMBER	REVISED BY	DATE	DESCRIPTION

ALL DIMENSIONS ARE IN INCHES UNLESS OTHERWISE STATED TOLERANCES EXCEPT AS NOTED DECIMALS:	THE REFORMATION IN THIS DRAWING IS THE SOLE PROPERTY OF KARAVAN TRALERS, INC. ANY REPRODUCTION IN PARE OR WHOLE WITHOUT THE WINTEN PERMISSION OF KARAVAN TRALERS, INC. IS PROVIDED BY:	KARAVAN TRAILERS
X ±0.100 XX ±0.060 XXX ±0.030 XXXX ±0.010	DRAWN BY: C.HALFMANN	TITLE: WCE-1250-46 W/TORSION AXLE
ANGLES:	DATE: 09-16-08	MAT'L: SEE B.O.M.
ALL FORMED ANGLES EQUAL 90 * UNLESS NOTED OTHERWISE	SHEET: 6 OF 7	FINISH: N/A
() INDICATES REFERENCE	SCALE: N/A	DWG. #: WCE-1250-46

