

(123.0) (61.5) (15 FT. LBS8X) (7.8)			,	(184.5)		=		
TRAILERING CHECKLIST A ± 250 B (7.8)			23.0)	(123				
TRAILERING CHECKLIST (15 FT. LBS8X) A ± 250 NOTES:		.5)	(61.5)	_				
TRAILERING CHECKLIST A ±.250 B (7.8)								
	(77.0)(94.6	(7.8)	(15 FT. LBS8)	- K	À F		250	3.4
BUNK LOCATION IS THE DISTANCE FROM THE OUTSIDE OF THE SIDE TUBE TO THE OUTSIDE EDGE OF THE BUNK BRACKET. GUIDE-ON LOCATION IS THE DISTANCE FROM THE INSIDE EDGE OF THE SIDE TUBE TO THE OUTSIDE EDGE OF THE GUIDE-ON GUIDE-ON LOCATION IS THE DISTANCE FROM THE INSIDE EDGE OF THE SIDE TUBE TO THE OUTSIDE EDGE OF THE GUIDE-ON ALL DIMENSIONS ARE IN INCHES UNLESS OTHERWISE STATES APPROVED THE SIDE WIND AND AND AND AND AND AND AND AND AND A	KARAVAN TRAILERS .E: KDP-1820-17/22-SF	APPROVED BY: T1	DECIMALS: APPR					BUNK LOCATION I TUBE TO THE OUTS

L 15424 KMH 12-02-11 44.00° FENDER DIMENSION (E) WAS 62.00°
DATE DESCRIPTION
REV. NUMBER BY DATE

FINISH:

N/A

DWG. #KDP-1820-17-22-SPRING

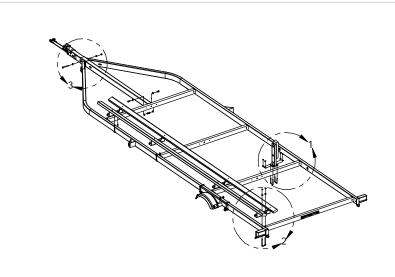
SHEET:

SCALE:

() INDICATES REFERENCE

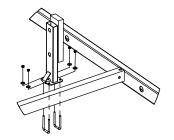
6 OF 7

 $\underline{\mbox{\sc dimension}}$ dimension indicates the set location of the right side of the Pin Stamper.

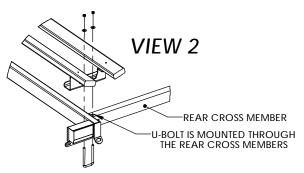


GUIDE-ON MOUNTING INSTRUCTIONS

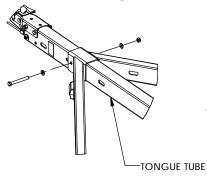
VIEW 1

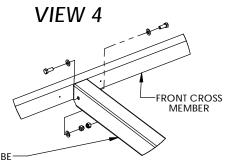


BUNK MOUNTING INSTRUCTIONS



VIEW 3 TONGUE MOUNTING INSTRUCTIONS





М	15457	LJW	01-31-12	UPDATED PRINT PER NEW STANDARD
L	15424	KMH	12-02-11	44.00" FENDER DIMENSION (E) WAS 62.00"
WG. EV.	ECR/NDR NUMBER	REVISED BY	DATE	DESCRIPTION

ALL DIMERSIONS ARE IN INCHES
UNIVESS OTHERWISE STATED
TOLERANCES PACED TO A

X ±0.100
X ±0.000
XX ±0.000
X

IE NFORMATION IN THE DRAWING IS THE SOLE ROPERTY OF KARAYAN IRALERS, INC. ANY PERODUCTION IN PART OR WHOLE WITHOUT IE WIRTERN PERMISSION OF KARAYAN IRALERS, C. IS PROHERIED.	KARAVAN TRAILERS
PRAWN BY: MJ HALFMANN	TITLE: KDP-1820-17/22-SPRING
ATE: 11/12/2007	MAT'L: SEE B.O.M.
HEET: 7 OF 7	FINISH: N/A
N/A	DWG. #: KDP-1820-17-22-SPRING