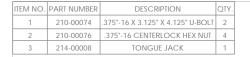


| ITEM NO. SEE PART NUMBER DESCRIPTION OTY. | | | | | |
|--|----------|-----|---------------|-----------------------------------|------|
| 1 100-02229 ADJ. BUNK BRACKEL 4 2 2 200-00036 TORSION AXIE - 1479# 1 3 200-00036-SP1 BACKING PLATE 2 4 4 205-00155 TAIL LIGHT LIH 1 5 4 205-00156 TAIL LIGHT LIH 1 6 4 205-00156 TAIL LIGHT LIH 1 7 206-00039 FENDER 2 8 210-00014 .50'-13 X 4.00' HX HD BOLT 1 9 210-00025 .375'-16 X 3.125' X 2.37' U-BOLT 4 10 210-00054 .375'-16 X 3.125' X 2.37' U-BOLT 4 11 210-00054 .375'-16 X 3.125' X 2.37' U-BOLT 4 11 210-00057 ** JOHN SOLD SOLD SOLD SOLD SOLD SOLD SOLD SOLD | ITEM NO. | SEE | PART NUMBER | DESCRIPTION | QTY. |
| 3 | 1 | | 100-02229 | ADJ. BUNK BRACKET | 4 |
| 4 4 205-00155 TAIL LIGHT LH 1 5 4 205-00156 TAIL LIGHT RH 1 6 4 205-00167 WIRE HARNESS 1 7 206-00039 FENDER 2 8 210-00014 .50"-13 X 4.00" HX HD BOLT 1 9 210-00025 .375" FLAT WASHER 30 10 210-00054 .375"-16 X 3.125" X 2.3" U-BOLT 4 11 210-00057 #10 X .625" HX WSHR HD SCREW 2 12 210-00061 .50"-13 CENTERLOCK HEX NUT 5 13 210-00072 .50"-13 CENTERLOCK HEX NUT 5 14 210-00074 .375"-16 X 3.125" X 4.125" U-BOLT 4 14 210-00074 .375"-16 X 3.125" X 4.125" U-BOLT 3 15 210-00076 .375"-16 X 3.125" X 4.125" U-BOLT 3 16 210-00080 .375"-16 X 3.125" X 4.125" U-BOLT 2 17 210-00132 .375"-16 X 3.125" X 4.125" U-BOLT 1 18 210-00137 .50"-20 X .813" LUG NUT 10 19 210-00248 .375"-16 X 1.563" X 4.00" U-BOLT 4 20 216-00033 KEEL PROTECTOR 1 21 220-00018 4.80 X 12B SH 2 22 229-00006 LICENSE PLATE BRACKET 1 23 23 234-00060 LOGO 2 24 300-02115 FRAME WELDMENT 1 25 4.5 310-01804 TONGUE ASSY 1 | | 2 | 200-00036 | TORSION AXLE - 1479# | |
| 5 4 205-00156 TAIL LIGHT RH 1 6 4 205-00167 WIRE HARNESS 1 7 206-00039 FENDER 2 8 210-00014 .50"-13 X 4.00" HX HD BOLT 1 9 210-00014 .375"-16 X 3.125" K2.37" U-BOLT 1 10 210-00054 .375"-16 X 3.125" X2.37" U-BOLT 4 11 210-00054 .375"-16 X 3.125" XX WSHR HD SCREW 2 12 210-00061 .50"-13 X L75" HX BOLT 4 14 210-00074 .375"-16 X 3.125" X 4 125" U-BOLT 3 15 210-00076 .375"-16 X 3.125" X 4 125" U-BOLT 3 16 210-00076 .375"-16 X 3.05" CARRIAGE BOLT 2 17 210-00132 .375"-16 X 3.05" CARRIAGE BOLT 1 18 210-00132 .375"-16 X 3.05" CARRIAGE BOLT 4 20 216-00033 KEL PROTECTOR 1 21 220-00018 4.80 X 128 5H 2 22 229-00006 LICENS PLATE BRACKET 1 </td <td>3</td> <td></td> <td>200-00036-SP1</td> <td>BACKING PLATE</td> <td>2</td> | 3 | | 200-00036-SP1 | BACKING PLATE | 2 |
| 6 4 205-00167 WIRE HARNESS 1 7 206-00039 FENDER 2 8 210-00014 .50"-13 X 4.00" HX HD BOLT 1 9 210-00025 .375" FLAT WASHER 30 10 210-00054 .375"-16 X 3.125" X 2.3" U-BOLT 4 11 210-00057 #10 X .625" HX WSHB HD SCREW 2 12 210-00061 .50"-13 CENTERLOCK HEX NUT 5 13 210-00072 .50"-13 X 1.25" HX HD BOLT 4 14 210-00074 .375"-16 X 3.125" X 4.125" U-BOLT 4 15 210-00076 .375"-16 X 3.125" X 4.125" U-BOLT 3 15 210-00076 .375"-16 X 3.125" X 4.125" U-BOLT 3 16 210-00080 .375"-16 X 3.125" X 4.125" U-BOLT 3 17 210-00132 .375"-16 X 3.125" X 4.125" U-BOLT 3 18 210-00132 .375"-16 X 3.125" X 4.125" U-BOLT 3 19 210-0038 .375"-16 X 1.00" HX HD BOLT 2 20 216-0008 .375"-16 X 1.00" HX HD BOLT 2 21 220-00018 .375"-16 X 1.25" X 4.00" U-BOLT 4 20 216-00033 KEL PROTECTOR 1 21 220-00018 4.80 X 12B SH 2 22 229-00006 LICENSE PLATE BRACKET 1 23 234-00060 LOGO 2 24 300-02115 FRAME WELDMENT 1 25 4.5 310-01804 TONGUE ASSY 1 26 5 ROLLER/BUNNK SEE OPTIONS 1 | | | 205-00155 | TAIL LIGHT LH | |
| 7 | 5 | 4 | 205-00156 | TAIL LIGHT RH | 1 |
| 8 210-00014 .50"-13 X 4.00" HX HD BOLT 1 9 210-00025 .375"-16 X 3.125" X 2.3" U-BOLT 1 10 210-00054 .375"-16 X 3.125" X 2.3" U-BOLT 4 11 210-00057 #10 X .625" HX WSHR HD SCREW 2 12 210-00061 50"-13 CENTERLOCK HEX NUT 5 13 210-00072 .50"-13 X 1.25" HX HD BOLT 4 14 210-00074 .375"-16 X 3.125" X 4.125" U-BOLT 3 15 210-00076 .375"-16 X 4.00" HX HD BOLT 2 16 210-00080 .375"-16 X 4.00" HX HD BOLT 2 17 210-00132 .375"-16 X 4.00" HX HD BOLT 2 18 210-00137 .50"-20 X .813" LUG NUT 10 19 210-00248 .375"-16 X 1.563" X 4.00" U-BOLT 4 20 216-00033 KEEL PROTECTOR 1 21 220-00018 4.80 X 12B SH 2 22 229-00006 LICENSE PLAIE BRACKET 1 23 234-00060 LICENSE PLAIE BRACKET 1 | | 4 | 205-00167 | WIRE HARNESS | |
| 9 | | | 206-00039 | | |
| 10 | | | 210-00014 | .50"-13 X 4.00" HX HD BOLT | 1 |
| 11 | 9 | | 210-00025 | .375" FLAT WASHER | 30 |
| 12 | | | 210-00054 | .375"-16 X 3.125" X 2.37" U-BOLT | |
| 13 | 11 | | 210-00057 | #10 X .625" HX WSHR HD SCREW | 2 |
| 14 | 12 | | 210-00061 | .50"-13 CENTERLOCK HEX NUT | |
| 15 | 13 | | 210-00072 | .50"-13 X 1.25" HX HD BOLT | |
| 16 | 14 | | 210-00074 | .375"-16 X 3.125" X 4.125" U-BOLT | 3 |
| 17 | 15 | | 210-00076 | .375"-16 CENTERLOCK HEX NUT | 32 |
| 18 | | | 210-00080 | | |
| 19 | 17 | | 210-00132 | .375"-16 X .875" CARRIAGE BOLT | 8 |
| 20 216-00033 KEEL PROTECTOR 1 21 220-00018 4.80 X 12B 5H 2 22 229-00006 LICENSE PLAIE BRACKET 1 23 234-00060 LOGO 2 24 300-02115 FRAME WELDMENT 1 25 4,5 310-01804 TONGUE ASSY 1 26 5 ROLLER/BUNK SEE OPTIONS 2 27 3.5 310-01896 SEE OPTIONS 1 | | | 210-00137 | | |
| 21 220-00018 4.80 X 12B 5H 2 22 229-00006 LICENSE PLATE BRACKET 1 23 234-00060 LICENSE PLATE BRACKET 1 25 4.5 310-01804 TONGUE ASSY 1 26 5 ROLLER/BUNK SEE OPTIONS 2 27 3.5 310-01896 SEE OPTIONS 1 1 | | | 210-00248 | .375"-16 X 1.563" X 4.00" U-BOLT | |
| 22 229-00006 LICENSE PLATE BRACKET 1 23 234-00060 LOGO 2 24 300-02115 FRAME WELDMENT 1 25 4,5 310-01804 TONGUE ASSY 1 26 5 ROLLER/BUNK SEE OPTIONS 2 27 3.5 310-01896 SEE OPTIONS 1 | 20 | | 216-00033 | KEEL PROTECTOR | |
| 23 | | | 220-00018 | 4.80 X 12B 5H | |
| 24 300-02115 FRAME WELDMENT 1 25 4,5 310-01804 TONGUE ASSY 1 26 5 ROLLER/BUNK SEE OPTIONS 2 27 3.5 310-01896 SEE OPTIONS 1 | 22 | | 229-00006 | LICENSE PLATE BRACKET | |
| 25 4,5 310-01804 TONGUE ASSY 1 26 5 ROLLER/BUNK SEC OPTIONS 2 27 3,5 310-01896 SEC OPTIONS 1 | 23 | | 234-00060 | LOGO | |
| 26 5 ROLLER/BUNK SEE OPTIONS 2 27 3,5 310-01896 SEE OPTIONS 1 | | | 300-02115 | FRAME WELDMENT | |
| 27 3.5 310-01896 SEE OPTIONS 1 | 25 | 4,5 | 310-01804 | TONGUE ASSY | 1 |
| 27 3,3 310-01670 SEL OFIIONS | 26 | 5 | ROLLER/BUNK | SEE OPTIONS | 2 |
| 28 3 ROLLER/BUNK SEE OPTIONS 1 | 27 | 3.5 | 310-01896 | SEE OPTIONS | 1 |
| | 28 | 3 | ROLLER/BUNK | SEE OPTIONS | 1 |

- NOTE:
 1.) DRAWING MAY BE SHOWN WITH OPTIONS THAT MAY NOT BE ON ALL TRAILER MODELS.
- 2.) SEE ADD-ON ITEMS AND OPTIONS ON PAGE THREE.
- 3.) SEE ADDITIONAL INSTRUCTIONS ON PAGE FOUR.
- 4.) SEE ADDITIONAL INSTRUCTIONS ON PAGE SEVEN.

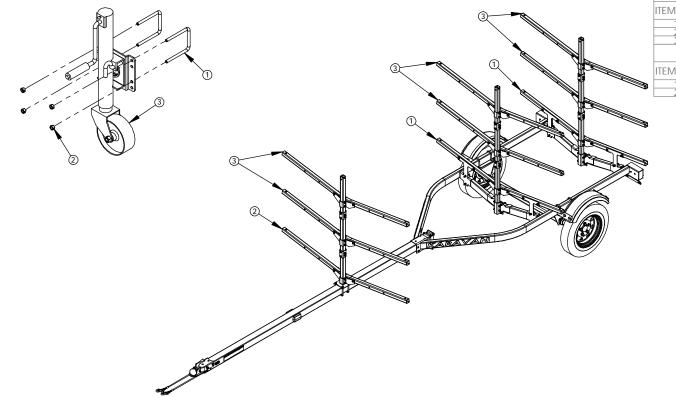
| Ε | 15342 | MJH | 03-12-12 | UPDATED ASSEMBLY; ADDED DIMENSIONS ON PAGE 5, UPDATED PRINT. |
|--------------|-------------------|---------------|----------|--|
| D | 15016 | LJW | 07-22-11 | ADDED KAYAK KIT OPTION |
| DWG. REV. | ECR/NDR NUMBER | REVISED BY | DATE | DESCRIPTION |
| | | | | |

| ALL DIMENSIONS ARE IN INCHES UNLESS OTHERWISE STATED TOLERANCES EXCEPT AS NOTED DECIMALS: | THE INFORMATION IN THIS DRAWING IS THE SOLE PROPERTY OF KARAVANI TRALERS, INC. ANY REPRODUCTION IN PART OR WHICLE WITHOUT HE WINTEN PERMISSION OF KARAVAN TRALERS, INC. IS PROHIBITED. APPROVED BY: | KARAVAN TRAILERS |
|--|--|--------------------------------------|
| .X ±0.100 .XX ±0.060 .XXX ±0.030 .XXXX ±0.010 | DRAWN BY: | TITLE: KBE-1250-46 W/TORSION AXLE |
| ANGLES: | DATE: 09-15-08 | MAT'L: SEE B.O.M. |
| ALL FORMED ANGLES EQUAL 90 * UNLESS NOTED OTHERWISE | SHEET: 2 OF 7 | FINISH: N/A |
| () INDICATES REFERENCE | SCALE: N/A | DWG. #: KBE-1250-46 |









| KBE-1250-46 4.80 X 12B | PARTS | KBE-1250-46 W/BNK & TNG JACK 4.80 X 12B | | |
|---------------------------|--------------------|---|--|--|
| 310-01896 | WINCH ASSY | 310-02005 | | |
| 310-00324 | ROLLER / BUNK ASSY | 310-00679 | | |
| | TONGUE JACK | 214-00008 | | |

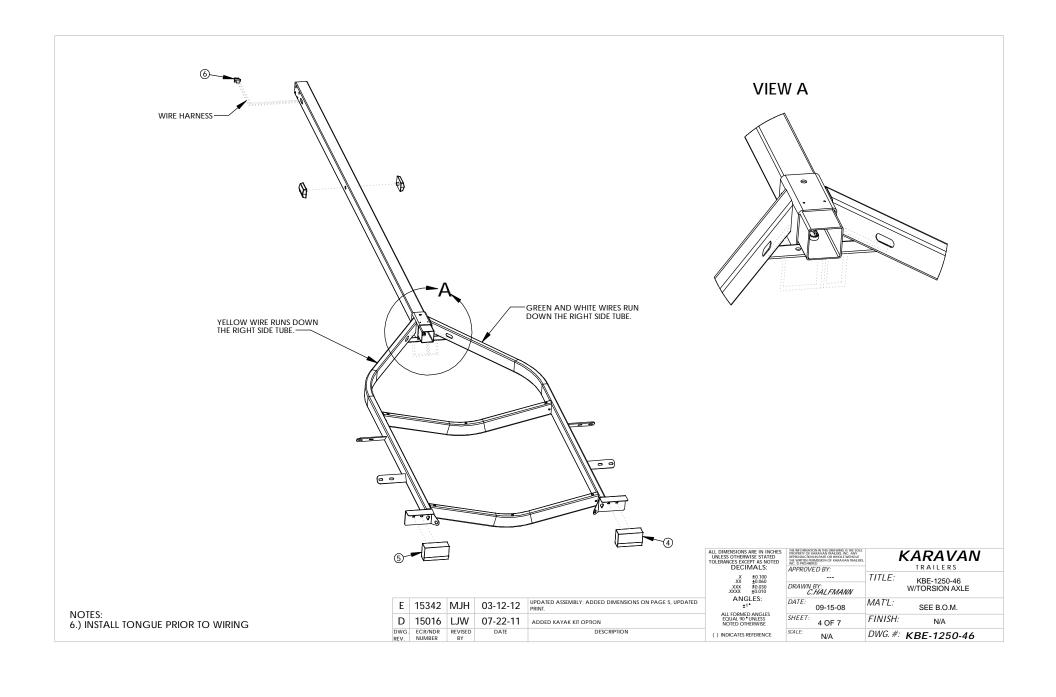
NOTES:
5.) REFER TO THE B.O.M.S ABOVE THE ADD-ON COMPONENT FOR MOUNTING HARDWARE AND COMPONENTS.

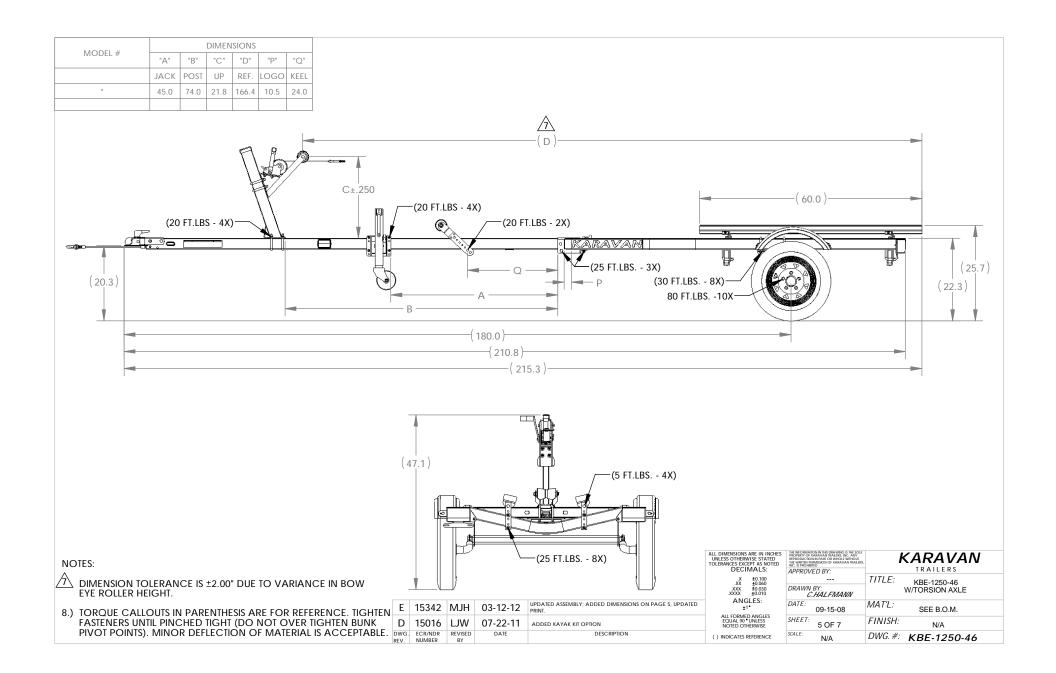
E 15342 MJH 03-12-12 UPDATED ASSEMBLY: ADDED DIMENSIONS ON PAGE 5, UPDATED PRINT.

D 15016 LJW 07-22-11 ADDED KAYAK KIT OPTION

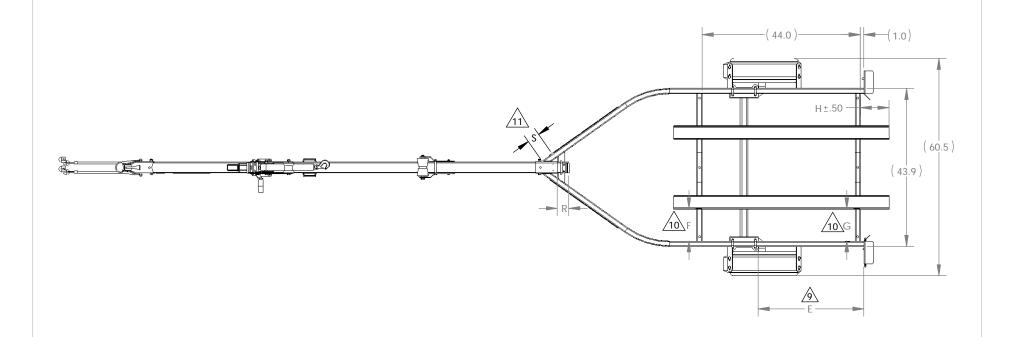
DWG. ECR/NDR REVISED DATE DESCRIPTION

| L DIMENSIONS ARE IN INCHES JNLESS OTHERWISE STATED DLERANCES EXCEPT AS NOTED DECIMALS: | THE INFORMATION IN THIS DRAWING IS THE SOLE PROPERTY OF KARAVAN TRALESS, INC. ANY REPRODUCTION IN PART OR WHOLE WITHOUT THE WRITTEN FEMILISSION OF KARAVAN TRALERS, INC. IS PROHIBITED APPROVED BY: | ΚΔΡΔΙΙΔΝ | |
|---|--|--------------------------------------|--|
| X ±0.100 .XX ±0.060 .XXX ±0.030 .XXXX ±0.010 | DRAWN BY: C.HALFMANN | TITLE: KBE-1250-46 W/TORSION AXLE | |
| ANGLES: | DATE: 09-15-08 | MAT'L: SEE B.O.M. | |
| ALL FORMED ANGLES EQUAL 90 * UNLESS NOTED OTHERWISE | SHEET: 3 OF 7 | FINISH: N/A | |
| () INDICATES REFERENCE | SCALE: N/A | DWG. #: KBE-1250-46 | |





| | | DIMENSIONS | | | | | |
|---------|-------|------------|------|------|-----|-------|--|
| MODEL # | "E" | "F" | "G" | "H" | "R" | "S" | |
| | AXLE | FRONT | REAR | ВАСК | TNG | STAMP | |
| * | 29.38 | 9.5 | 9.5 | 8.0 | 3.2 | 3.5 | |
| | | | | | | | |



NOTES:

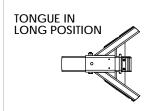
 $\stackrel{\begin{subarray}{c} \end{subarray}}{\bigcirc}$ DIMENSION IS FROM THE BACK EDGE OF THE AXLE BRACKET TO THE END OF THE SIDE TUBE.

BUNK LOCATION IS THE DISTANCE FROM THE INSIDE OF THE SIDE TUBE TO THE OUTSIDE EDGE OF THE BUNK MOUNTING BRACKET.

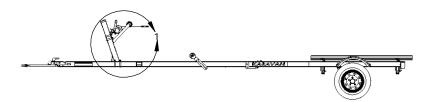
DIMENSION INDICATES THE SET LOCATION OF THE RIGHT EDGE OF THE PIN STAMPER.

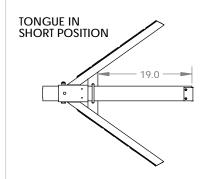
| Ε | 15342 | MJH | 03-12-12 | UPDATED ASSEMBLY; ADDED DIMENSIONS ON PAGE 5, UPDATED PRINT. |
|--------------|-------------------|---------------|----------|--|
| D | 15016 | LJW | 07-22-11 | ADDED KAYAK KIT OPTION |
| DWG. REV. | ECR/NDR NUMBER | REVISED BY | DATE | DESCRIPTION |
| | | | | |

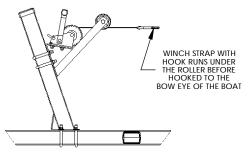
| ALL DIMENSIONS ARE IN INCHES UNLESS OTHERWISE STATED TOLERANCES EXCEPT AS NOTED | THE INFORMATION IN THIS DRAWING IS THE SOLE PROPERTY OF KARAVAN TRALERS, INC. ANY REPRODUCTION IN PART OR WHOLE WITHOUT THE WISTTEN PERMISSION OF KARAVAN TRAILERS, INC. IS PROHIBITED. | KARAVAN | | |
|---|---|---------------------|--|--|
| DECIMALS: | APPROVED BY: | TRAILERS | | |
| .X ±0.100 .XX ±0.060 | | TITLE: KBE-1250-46 | | |
| .XXX ±0.030 .XXXX ±0.010 | DRAWN BY: C.HALFMANN | W/TORSION AXLE | | |
| ANGLES: | DATE: 09-15-08 | MAT'L: SEE B.O.M. | | |
| ALL FORMED ANGLES EQUAL 90 * UNLESS NOTED OTHERWISE | SHEET: 6 OF 7 | FINISH: N/A | | |
| () INDICATES REFERENCE | SCALE: N/A | DWG. #: KBE-1250-46 | | |

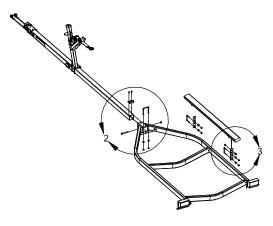




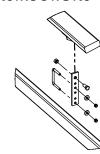


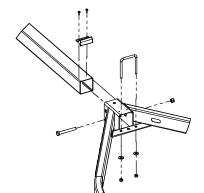






VIEW 2 TONGUE MOUNTING INSTRUCTIONS





VIEW 3 BUNK MOUNTING INSTRUCTIONS

| E | 15342 | MJH | 03-12-12 | UPDATED ASSEMBLY; ADDED DIMENSIONS ON PAGE 5, UPDATED PRINT. |
|--------------|-------------------|---------------|----------|--|
| D | 15016 | LJW | 07-22-11 | ADDED KAYAK KIT OPTION |
| DWG. REV. | ECR/NDR NUMBER | REVISED BY | DATE | DESCRIPTION |

| L DIMENSIONS ARE IN INCHES JNLESS OTHERWISE STATED DLERANCES EXCEPT AS NOTED DECIMALS: | THE INFORMATION IN THIS DRAWING IS THE SOLE PROPERTY OF KARAVAN TRALERS, INC. ANY REPRODUCTION IN PART OR WHOLE WITHOUT THE WRITTEN PERMISSION OF KARAVAN TRALERS, INC. IS PROHIBITED APPROVED BY: | $K\Delta R\Delta V\Delta N$ | |
|---|---|-----------------------------|--|
| .X ±0.100 .XX ±0.060 | | TITLE: KBE-1250-46 | |
| .XXX ±0.030 .XXXX ±0.010 | DRAWN BY: C.HALFMANN | W/TORSION AXLE | |
| ANGLES: | DATE: 09-15-08 | MAT'L: SEE B.O.M. | |
| ALL FORMED ANGLES EQUAL 90 * UNLESS NOTED OTHERWISE | SHEET: 7 OF 7 | FINISH: N/A | |
| () INDICATES REFERENCE | SCALE: N/A | DWG. #: KBE-1250-46 | |
| | | | |